

## **ECONOMIC SIGNIFICANCE** OF RECREATIONAL BOATING IN

# OHIO

#### nmma.org



TOTAL ANNUAL **ECONOMIC IMPACT**OF RECREATIONAL BOATING:

\$250.0 MILLION

#### CONGRESSIONAL DISTRICT 12

Number of Recreational Boats\*

23,786

Recreational Boating Industry Businesses

**Total Jobs** 

1,982

Annual Recreational Boating-Related Spending

\$105.8 MILLION

#### RECREATIONAL BOATS IN OH-12

TOTAL BOATS*	> 23,786
REGISTERED BOATS	23,786
Power boats	19,467
PWCs	3,111
Sailboats	1,201
Other Boats	7
HOUSEHOLDS PER BOAT	11.9







**BUSINESSES IN OH-12** 

**TOTAL BUSINESSES** 

**Boat Building** Motor / Engine Mfgr. Accessory / Supplies Mfgr.

**Boat Services** 

Dealers / Wholesalers



39

3

14

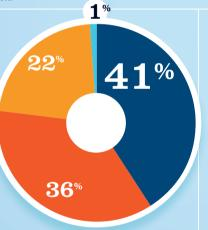


\* Total boats are registered boats as reported by states to the USCG.

#### RECREATIONAL BOATING **CREATES JOBS IN OH-12**

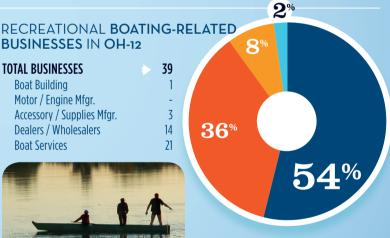
TOTAL BOATING JOBS	197
Boat Building	3
Motor / Engine Mfgr.	-
Accessory / Supplies Mfgr.	43
Dealers / Wholesalers	71
Boat Services	80





- BOAT BUILDING
- DLRS/WHOLESALERS
- MOTOR/ENG, MFGR, † ACC./SUPPLIES MFGR.
- BOAT SERVICES

† 0%



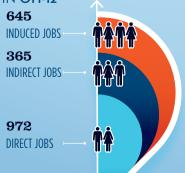
- BOAT BUILDING
- DLRS/WHOLESALERS
- MOTOR/ENG. MFGR. †
- ACC./SUPPLIES MFGR.
- BOAT SERVICES

# †0%

### **ESTIMATED JOBS IMPACT OF RECREATIONAL** BOATING-RELATED SPENDING IN OH-12

EST. TOTAL JOBS	1,982
EST. TOTAL LABOR INCOME	\$82.0
Est. Direct Income	\$ <b>62.0</b> \$33.4
Fst. Indirect Income	\$20.4
Est. Induced Income	\$28.2





#### RECREATIONAL BOATING **INDUSTRY SALES IN OH-12**

	MILLIONS	
Boat Building	\$0.8	
Motor / Engine Mfgr.	\$0.0	
Accessory / Supplies Mfgr.	\$11.3	
TOTAL MFGR. SALES	\$12.1	
Dealers / Wholesalers	\$33.4	
Boat Services	\$19.1	
TOTAL RETAIL & SERVICES SALES	<b>\$52.5</b>	
DIDE AND DESCRIPTION		

- BOAT BUILDING
- MOTOR/ENG. MFGR.
- DLRS/WHOLESALERS BOAT SERVICES
- ACC./SUPPLIES MFGR.

